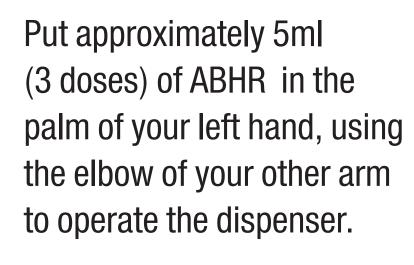
Surgical Handrubbing Technique

- Handwash with soap and water on arrival to OR,
 after having donned theatre clothing (cap/hat/bonnet and mask).
- Use an alcohol-based handrub (ABHR) product for surgical hand preparation, by carefully following the technique illustrated in Images 1 to 17, before every surgical procedure.
- If any residual talc or biological fluids are present when gloves are removed following the operation, handwash with soap and water.







Dip the fingertips of your right hand in the handrub to decontaminate under the nails (5 seconds).











Images 3-7: Smear the handrub on the right forearm up to the elbow. Ensure that the whole skin area is covered by using circular movements around the forearm until the handrub has fully evaporated (10-15 seconds).







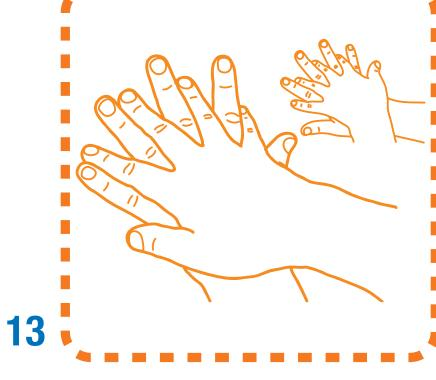




Images 8-10: Now repeat steps 1-7 for the left hand and forearm.

Put approximately 5ml (3 doses) of ABHR in the palm of your left hand as illustrated, to rub both hands at the same time up to the wrists, following all steps in images 12-17 (20-30 seconds).

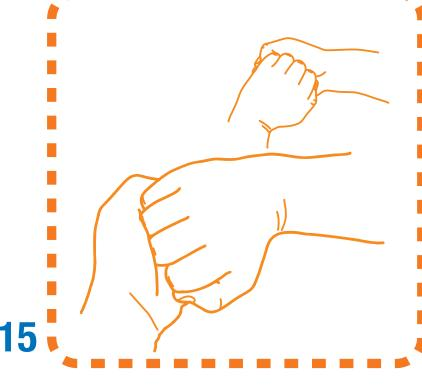
Cover the whole surface of the hands up to the wrist with ABHR, rubbing palm against palm with a rotating movement.



Rub the back of the left hand, including the wrist, moving the right palm back and forth, and vice-versa.



Rub palm against palm back and forth with fingers interlinked.



Rub the back of the fingers by holding them in the palm of the other hand with a sideways back and forth movement.



Rub the thumb of the left hand by rotating it in the clasped palm of the right hand and vice versa.



When the hands are dry, sterile surgical clothing and gloves can be donned.

Repeat this sequence (average 60 sec) the number of times that adds up to the total duration recommended by the ABHR manufacturer's instructions. This could be two or even three times.

